RMB Global Markets Research

Africa markets update



10 June 2013

Analysts

Celeste Fauconnier

Africa Analyst

Celeste.fauconnier@rmb.co.za +27 11 282-1923



Africa Analyst

Nema.ramkhelawan@rmb.co.za +27 11 282-8519





The week in focus

Botswana

- There were no significant news events or data releases last week
- BWP: Pula takes its cue from the rand

CMA

- Namibia: There were no significant news events or data releases last week
- ZAR: High-yielding commodity currencies under pressure

Ghana

- There were no significant news events or data releases last week
- GHS: Idling at USD/GHS2.00, but an upward breach is imminent

Kenya

- The CBK anticipates an increase in the pace of private sector credit growth
- KES: Shilling weakens as investors take profit on the NSE

Mozambique

- Headline CPI inches higher in May, printing at 4.90% y/y
- MZN: Sustained downward bias

Nigeria

- Ten independent gas-fired power plants to be privatised by 2014
- NGN: Teetering at USD/NGN158.70

Tanzania

- Pace of disinflation quickened in May
- TZS: Weakness underpinned by rampant corporate demand

Zambia

- Konkola Copper Mines stops job cuts
- ZMW: At the mercy of global risk sentiment

Contents

- 2 Botswana and CMA
- 3 Ghana and Kenya
- 4 Mozambique and Nigeria
- 5 Tanzania and Zambia
- 6 Spot and forward exchange rates
- 7 General information
- 8 Contact pages
- 9 Disclaimer



Botswana

News flash

 There were no significant news events or data releases last week.

Pula (BWP) in brief

The pula strengthened against the greenback towards the end
of last week, taking its cue from the rand. The South African
unit recouped earlier losses after the South African Reserve Bank
governor's comments that there was little scope to cut interest
rates. The pula closed at 0.1161 after opening slightly stronger
at 0.1167on Friday.

Figure 1: Pula follows in the rand's footsteps



Source: Bloomberg Data as at June 2013

CMA

News flash

 There were no significant news events or data releases last week.

Rand (ZAR) in brief

• USD/ZAR looks set to open higher between 10.05 and 10.10 but it is uncertain if there is enough impetus to get the upside trend going again. Friday's non-farm payroll figures had a little bit for everyone — the 175,000 jobs created were better than expected but were offset by a surprise tick up in the unemployment rate to 7.6%. While the US data has been too strong for comfort, Chinese figures have been too weak. Data released over the weekend showed that both imports and exports slowed significantly in May and while retail sales, investment and industrial production have held up, it seems pretty clear that Chinese growth has slowed this quarter. The net result of the US and Chinese data has been to put the high-yielding commodity currencies under pressure.

Figure 2: High-yielding commodity currencies under pressure





Ghana

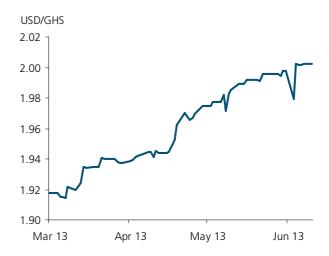
News flash

 There were no significant news events or data releases last week.

Cedi (GHS) in brief

 The cedi is idling at USD/GHS2.0, but a meaningful upward breach is imminent as US dollar liquidity remains thin. Despite a trickle of inflows from mines, depreciatory pressure continues to build due to persistent corporate demand. The BoG has hinted at open market intervention but contends that the current US dollar shortage is partly due to the repatriation of funds by multinationals.

Figure 3: Cedi idles at USD/GHS but could gap higher



Source: Bloomberg Data as at June 2013

Kenya

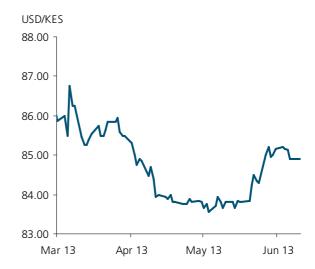
News flash

- The CBK anticipates an increase in the pace of private sector credit growth, which supports our view that the policy rate should remain unchanged at 8.5% for the remainder of the year. We believe that May's rate adjustment is the last in the current rate cutting cycle. This is largely premised on a sustained upward trend in inflation as favourable base effects begin to wash out and a recovery in domestic demand on the back of lower commercial lending rates.
- Mombasa port traffic is expected to grow in 2013, especially
 after the peaceful elections. There was a slowdown in port
 activity during the election period, which led to a 7.5% fall in
 1Q13. A Mombasa port official expects it to recover and expand
 by 6%.

Shilling (KES) in brief

 The conversion of equity market gains resulted in further shilling weakness last week as offshore investors repatriated profits. We anticipate further depreciation this week on the back of heightened importer demand.

Figure 4: USD/KES trends higher





Mozambique

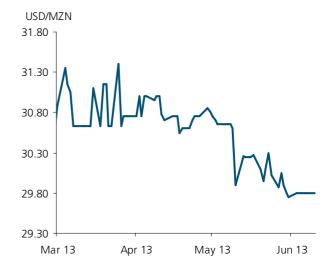
News flash

- The 19 donors and funding agencies that provide direct support to the Mozambican budget, known as the Programme Aid Partners (PAPs), have pledged US\$580m in aid for 2014.
 US\$310m is for direct budget support, while the remaining US\$270m is intended to finance sector programmes.
- Headline CPI continued to inch higher in May, printing at 4.90% y/y compared to 4.79% in April. With the recent depreciation of the rand in neighbouring South Africa, together with commodity prices falling across the board, we expect Mozambique's import bill to be less pressurised and should keep inflation around 5% in June. This remains well within the government's target of 7% for 2013.

Metical (MZN) in brief

 The metical has sustained a downward bias indicating a normalisation in domestic liquidity conditions. The 30-day simple moving average suggests a continued downward trend.

Figure 5: Metical sustains an appreciatory bias



Source: Bloomberg Data as at June 2013

Nigeria

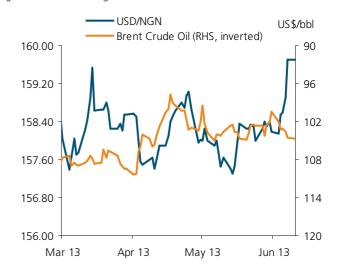
News flash

- Ten independent gas-fired power plants built by the Niger Delta Power Holding Company will be privatised in accordance with the National Integrated Power Project (NIPP), introduced in 2004. The plants are anticipated to generate 5,000MW of power collectively, doubling Nigeria's current capacity but still well short of the levels required to support sustainable economic growth.
- The value of total outstanding debt is expected to rise by roughly 18% over the next 18 months. This estimate has been put forward by the Debt Management Office, which recently published a three-year management strategy to address the government's disproportionate reliance on the domestic bond market, which has resulted in a high rate of domestic debt accumulation and rising debt service costs.

Naira (NGN) in brief

The naira is teetering at USD/NGN158.70 as demand for US dollars continues to outweigh supply on the interbank market.
 The CBN's biweekly offerings have failed to accommodate demand resulting in a spillover into the interbank market. A delay in the sale of US dollars by IOCs has exerted further upward pressure on the currency pair.

Figure 6: Naira teetering at USD/NGN158.70



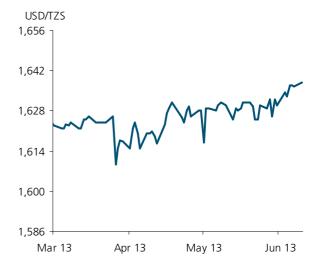


Tanzania

News flash

- JP Morgan has assimilated Tanzania's 7-year international bond into its well-regarded EMBI Global index. The bond has been assigned a weighting of 0.11% in the index. Though marginal, it could translate into healthy inflows for Tanzania should investors seek diversification from more readily traded African Eurobonds.
- The pace of disinflation quickened in May as headline CPI fell to 8.3% y/y from 9.4% in April mainly due to a reduction in the prices of food and fuel. Four of the six components comprising goods inflation registered year-on-year declines of between 0.2% and 2.2%. The acceleration in services inflation was attributed to higher transport costs, driving core inflation sharply higher. Its effect on the headline figure, however, was diluted by a sharp drop in the food and non-alcoholic beverage grouping.

Figure 7: Rampant corporate demand spurs shilling weakness



Source: Bloomberg Data as at June 2013

Shilling (TZS) in brief

 Rampant corporate demand has underpinned recent shilling weakness. However, the pace of depreciation has slowed indicating a definite resistance at USD/TZS1,640. Variations in market liquidity should continue to determine directionality.

Zambia

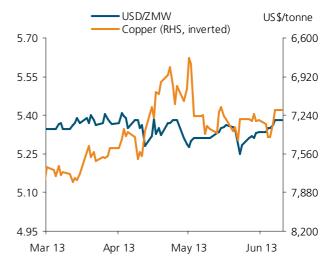
News flash

Konkola Copper Mines has decided to stop its planned 2,000
job cuts after talks with the government and unions. The firm
said "significant progress has been made in identifying measures
that will mitigate the company's financial and business
challenges."

Kwacha (ZMW) in brief

Risky assets benefitted from the sharp drop in the US dollar index last week with the kwacha clawing back some of the losses it suffered in earlier days. Having leapt to 5.370/90 on Thursday, the local unit pulled back to 5.355/75 where it appears to have settled. As a floating exchange rate, the kwacha is a high-beta play on the global economy, implying wild swings in times of uncertainty. Global financial markets are in a precarious position as the Fed contemplates a reduction in quantitative easing. This should result in bouts of risk aversion, which is likely to keep the kwacha above 5.3 in the short-term.

Figure 8: Kwacha claws back losses





Spot and implied forward exchange rates

		Currenc	zy rates			Outright for	wards	
•	% change				Maturity			
Botswana	Last	1-day	1-week	1-month	1-m	3-m	6-m	12-m
USD/BWP	8.54	0.12	-0.98	5.29	8.65	8.74	8.86	9.08
EUR/BWP	11.32	1.36	0.57	6.70	11.42	11.53	11.70	12.01
GBP/BWP	13.34	1.55	1.71	5.82	13.43	13.56	13.74	14.07
BWP/JPY	11.32	-2.55	-3.28	-7.60	1.17	1.17	1.17	1.17
Ghana								
USD/GHS	2.00	0.00	0.20	1.20	2.03	2.10	2.18	2.29
EUR/GHS	2.65	1.24	1.77	2.57	2.68	2.77	2.88	2.99
GBP/GHS	3.13	1.42	2.92	1.72	3.16	3.25	3.38	3.48
GHS/JPY	48.28	-2.43	-4.42	-3.87	198.02	205.83	214.26	229.58
Kenya								
USD/KES	84.90	-0.27	-0.12	1.42	85.03	85.85	87.10	90.52
EUR/KES	112.50	0.96	1.45	2.79	112.41	113.54	115.25	119.94
GBP/KES	132.61	1.15	2.60	1.94	132.26	133.48	135.36	140.58
KES/JPY	1.14	-2.17	-4.12	-4.08	0.87	0.88	0.89	0.93
Mozambique								
USD/MZN	29.80	0.00	0.00	-2.77	29.80	0.00	0.00	-2.77
EUR/MZN	39.49	1.24	1.57	-1.46	39.49	1.24	1.57	-1.46
GBP/MZN	46.55	1.42	2.72	-2.28	46.55	1.42	2.72	-2.28
MZN/JPY	3.24	-2.43	-4.23	0.06	3.24	-2.43	-4.23	0.06
Nigeria								
USD/NGN	158.90	0.19	0.32	0.63	159.75	159.75	159.75	159.75
EUR/NGN	210.56	1.43	1.89	1.99	211.21	211.28	211.39	211.67
GBP/NGN	248.19	1.61	3.04	1.14	248.49	248.39	248.28	248.09
NGN/JPY	0.61	-2.62	-4.53	-3.33	0.61	1.64	1.64	1.64
South Africa								
USD/ZAR	9.89	-1.40	-1.43	9.95	10.12	10.10	10.24	10.64
EUR/ZAR	13.10	-0.18	0.12	11.43	13.23	13.36	13.54	13.95
GBP/ZAR	15.44	0.01	1.25	10.50	15.57	15.71	15.91	16.35
ZAR/JPY	9.77	-1.05	-2.85	-11.52	9.75	9.65	9.52	9.24
Tanzania								
USD/TZS	1,637.00	0.00	0.31	0.55	1,648.30	1,673.30	1,720.80	1,793.30
EUR/TZS	2,169.19	1.24	1.88	1.91	2,179.23	2,213.06	2,277.09	2,376.12
GBP/TZS	2,556.83	1.42	3.03	1.06	2,563.91	2,601.80	2,674.39	2,784.95
TZS/ZAR	0.06	-2.43	-4.52	-3.25	16.90	17.16	17.66	18.45
Zambia								
USD/ZMW	5.36	0.19	0.56	0.94	5.34	5.36	5.50	5.77
EUR/ZMW	7.10	1.43	2.14	2.30	7.06	7.07	7.26	7.63
GBP/ZMW	8.37	1.61	3.29	1.45	8.31	8.31	8.52	8.94
ZMW/JPY	18.03	-2.62	-4.77	-3.63	0.05	0.05	0.06	0.06

Source: Bloomberg, Reuters, RMB Global Markets

All data as at June 2013



Commodities prices

	Current	m/m % change	y/y % change	Implied volatility	3-month future	12-month future
Metals						
Gold US\$/oz	1,386.10	-4.3	-13.0	19.0	1,383.0	1,387.8
Copper US\$/tonne	7,282.00	-1.5	0.4	18.7	7,224.3	7,292.8
Softs						
Cattle USc/lb	143.63	6.1	-9.9	16.7	119.2	128.0
Cocoa US\$/tonne	2,364.00	2.9	7.5	38.2	2,368.0	2,377.0
Coffee — Arabica USc/lb	126.95	-11.7	-18.4	22.9	129.0	138.0
Coffee — Robusta US\$/tonne	0.00	-	-	18.0	1,848.0	1,924.0
Cotton USc/lb	84.75	-2.0	16.3	23.5	84.9	85.7
Maize — Yellow R/tonne	2,284.00	6.9	13.9	25.2	2,321.0	2,354.0
Maize — White R/tonne	2,308.00	8.9	14.0	23.2	2,348.0	2,174.0
Raw Sugar USc/lb	16.43	-5.7	-17.8	15.7	18.1	18.1
Energy						
WTI Crude US\$/bbl	96.12	0.1	14.3	19.3	96.1	92.2

Interest rates

3-m T-Bill Policy rate May-13¹ Current Current 4.20 4.82 Botswana 9.00 Ghana 23.02 24.28 16.00 9.50 6.72 8.50 Kenya Mozambique 3.21 3.95 9.50 Namibia 5.15 5.15 5.50 Nigeria 11.99 12.60 12.00 South Africa 5.11 4.88 5.00 Tanzania 11.90 11.91 OMO^2 9.50 Zambia 6.50 6.50

1 End of month

Source: Bloomberg, Reuters, RMB Global Markets

All data as at June 2013

All rated sub-Saharan countries

Angola	BB- (P)		
_ ,90.0	(-)	Ba3 (P)	BB-
Benin	В	_	В
Botswana	-	A2	A-
Burkina Faso	_	_	В
Cameroon	В	_	В
Cape Verde	B+	_	B+
Gabon	BB-	_	BB-
Ghana	B+ (N)	B1	В
Kenya	B+	B1	B+
Lesotho	BB- (N)	_	_
Mauritius	_	Baa1	_
Mozambique	B (P)	_	B+
- Namibia	BBB-	Baa3	_
Nigeria	BB-	Ba3	BB-
Rwanda	В	_	B (P)
Senegal	-	B1	B+ (N)
Seychelles	В	_	_
South Africa	BBB	Baa1	BBB (N)
Uganda	В	-	B+
Zambia	B+ (N)	B1	B+

 $P = Positive \ outlook \ N = Negative \ outlook \ SD = Selective \ Default \ Note: For full ratings \ disclosure, \ please \ refer \ to \ the \ last \ page$

The sources used to compile this document are: Bloomberg, Reuters, AllAfrica.com, respective central bank and national statistical websites.

² Open Market Operations



Africa

Global Markets Africa

Ebrahim Motala

+27 11 269-9964

ebrahim.motala@rmb.co.za

Global Markets Africa Sales

Sylvester Selepe

+27 11 282-1148

sylvester.selepe@rmb.co.za

Global Markets Africa Trading

Roy Daniels

+27 11 282 4412

roy.daniels@rmb.co.za

Africa Structuring

Raveen Ramlakan

+27 11 269-9150

raveen.ramlakan@rmb.co.za

Botswana

Phila Nhlekisana

+267 364-2830

pnhlekisana@fnbbotswana.co.bw

Mozambique

Jeronimo de Faria-Lopes

+258 21 356-921

jeronimo.defarialopes@fnb.co.mz

Namibia

Michelle van Wyk

+264 61 299-2265

michellevw@fnbnamibia.com.na

Nigeria

Pardon Muzenda

+234 1 463-7922

pardon.muzenda@rmb.com.ng

Swaziland

Khetsiwe Dlamini

+268 404-2463

kdlamini@fnb.co.za

Tanzania

Keith Blakeway

+255 768 989-049

kblakeway@fnb.co.tz

Zambia

Llewellyn Foxcroft

+260 (211) 366-800

Ifoxcroft@fnbzambia.co.zm

Harihar Krishnamoorthy: Head: Global Markets

India

+91 22 6625-8701

harihar.krishnamoorthy@firstrand.co.in

Global Markets regional offices

Cape Town

+27 21 658-9333

Durban

+27 31 580-6390

Port Elizabeth

+27 41 394-2511

India

+91 22 6625-8701

London

+44 20 7939-1700

Business Development — Africa

Banks and DFIs

Minos Gerakaris

+27 11 282-8269

minos.gerakaris@rmb.co.za

Structured Trade and Commodity Finance

Gregory Havermahl

+27 11 282-4847

gregory.havermahl@rmb.co.za

Investment Banking Business Development:

Africa

Ayodele Olajiga

+27 11 282-4619/+ 234 808 300 2890

ayodele.olajiga@rmb.co.za

Investment Banking Property Finance: Africa

Ryan Rhodes

+27 11 282-4354

ryan.rhodes@rmb.co.za

Global Markets contact details

Africa Sales and Trading

+27 11 282-8664/4412

Agricultural Trading and Hedging

+27 11 269-9800

Cross-Asset Solutions

+27 11 269 9030

Customer Dealing and Sales

+27 11 269-9230/9175

Distribution and Institutional Solutions

+27 11 269-9295

Energy and Metals Trading

+27 11 269-9140

Equities Prime Broking

+27 11 282-1941

Equity Sales and Research

+27 11 282-8286

Fixed Income Derivatives Trading

+27 11 269-9065

Fixed Income Prime Broking

+27 11 282-1941

Fixed Income Sales

+27 11 269-9040/9100

+27 21 658-9375

Fixed Income Trading

+27 11 269-9040

Foreign Exchange Forwards +27 11 269-9130

Foreign Exchange Options Trading

+27 11 269-9150 **Funding**

+27 11 269-9075

Global Markets Fund Solutions

+27 11 269 9520

Futures Clearing

+27 11 282 8375

Global Markets Structuring

+27 11 269 9150/9030

Inflation

+27 11 269-9300

Money Market Trading

+27 11 269-9075

Nostro Services

+27 11 282-1284

Reporting Solutions +27 11 282-1941/4472

RMB Morgan Stanley Trading

+27 11 269-9260

RMB Stockbroking Operations

+27 11 282-8401

Securities Lending

+27 11 269-9719

Structured Credit Trading

+27 11 269-9295

Structured Trade and Commodity Finance

+27 11 282-8542

Please email us at globalmarkets@rmb.co.za for more information www.rmb.co.za/globalmarkets To subscribe to research, please email research@rmb.co.za



This research has been written by the Global Markets research team at FirstRand Bank Limited ("the Bank") (acting through its Rand Merchant Bank Division). Whilst all care has been taken by the Bank in the preparation of the opinions and forecasts and provision of the information contained in this report, the Bank does not make any representations or give any warranties as to their correctness, accuracy or completeness, nor does the Bank assume liability for any losses arising from errors or omissions in the opinions, forecasts or information irrespective of whether there has been any negligence by the Bank, its affiliates or any officers or employees of the Bank, and whether such losses be direct or consequential. Nothing contained in this document is to be construed as guidance, a proposal or a recommendation or advice to enter into, or to refrain from entering into any transaction, or an offer to buy or sell any financial instrument.

This research contains information which is confidential and may be subject to legal privilege. Irrespective of whether you are the intended recipient or not, you may not copy, distribute, publish, rely on or otherwise use anything contained herein without our prior written consent.

Some of our communications may contain confidential information which could be a criminal offence for you to disclose or use without authority. If you have received this communication in error, please notify us at the address below and destroy the communication immediately.

This communication is not intended nor should it be taken to create any legal relations or contractual relationships.

FirstRand Bank Limited is listed on the JSE and Namibian Stock Exchange and is an Authorised Financial Service Provider under South African law. FirstRand Bank Limited is authorised and regulated by the South African Reserve Bank. In the UK, FirstRand Bank Limited is authorised by the Prudential Regulation Authority and is subject to regulation by the Financial Conduct Authority and limited regulation by the Prudential Regulation Authority. Details about the extent of FirstRand Bank Limited regulation by the Prudential Regulation Authority are available from us on request.

RMB Global Markets Research